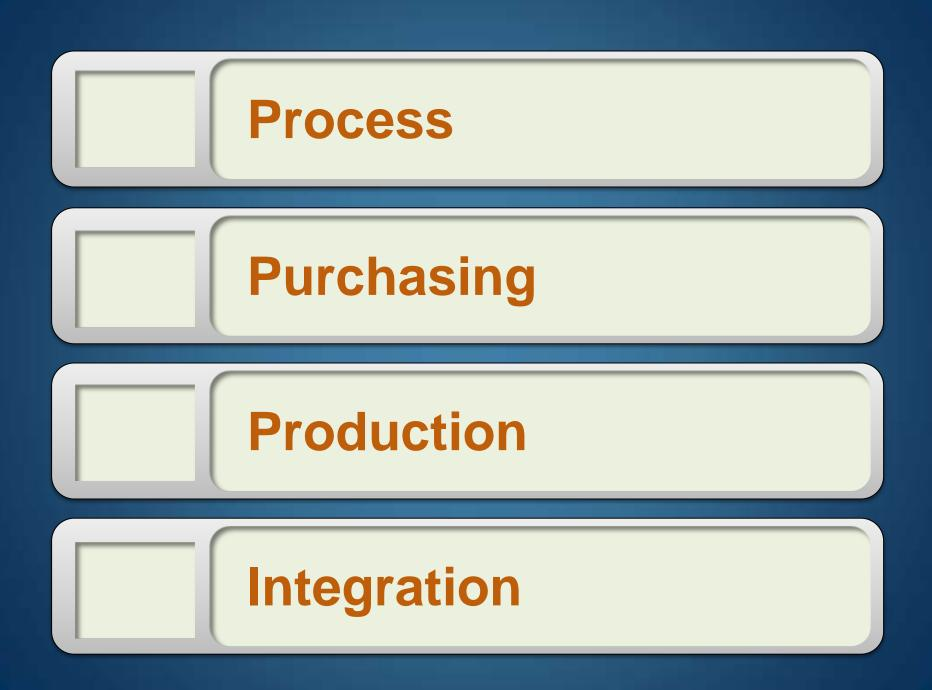
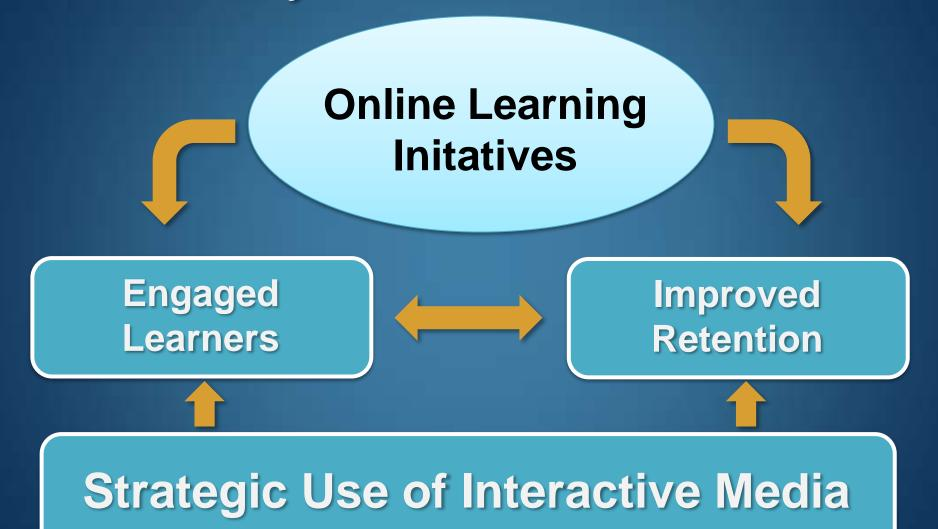
Green Screen on a Shoe String

Bucky Dodd and John Gillmore
University of Central Oklahoma



University of Central Oklahoma



Video recorded against a solid green or blue screen.

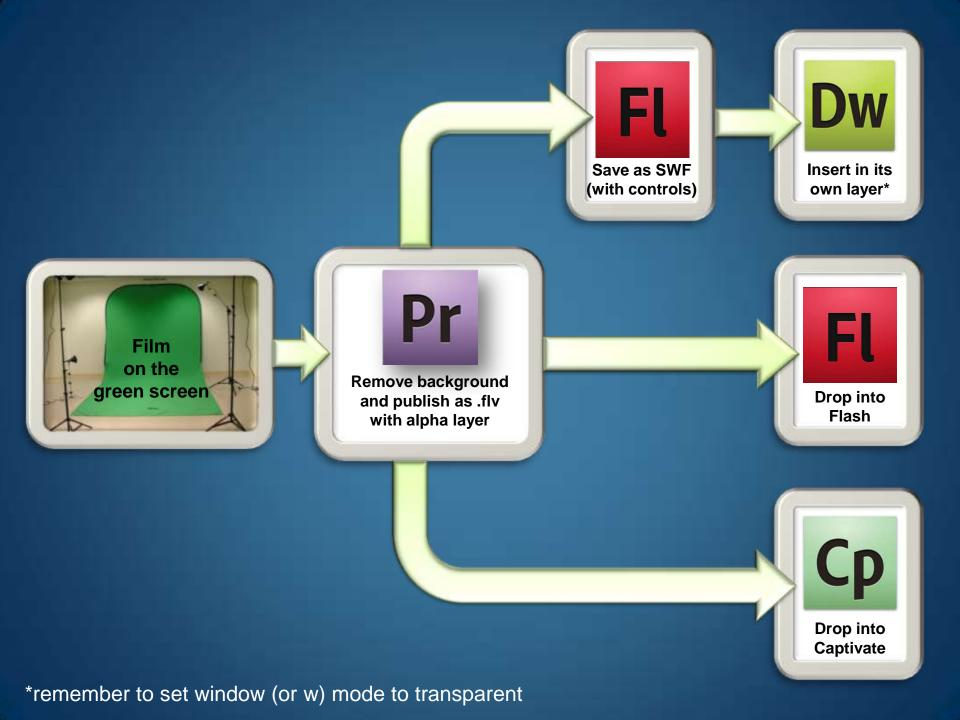
When the video is produced, the green or blue is removed leaving a transparent background.

Goals

Support UCOnline Quality Initiatives

Engage Students

Condense Production Timeline Reduce Cost of Production



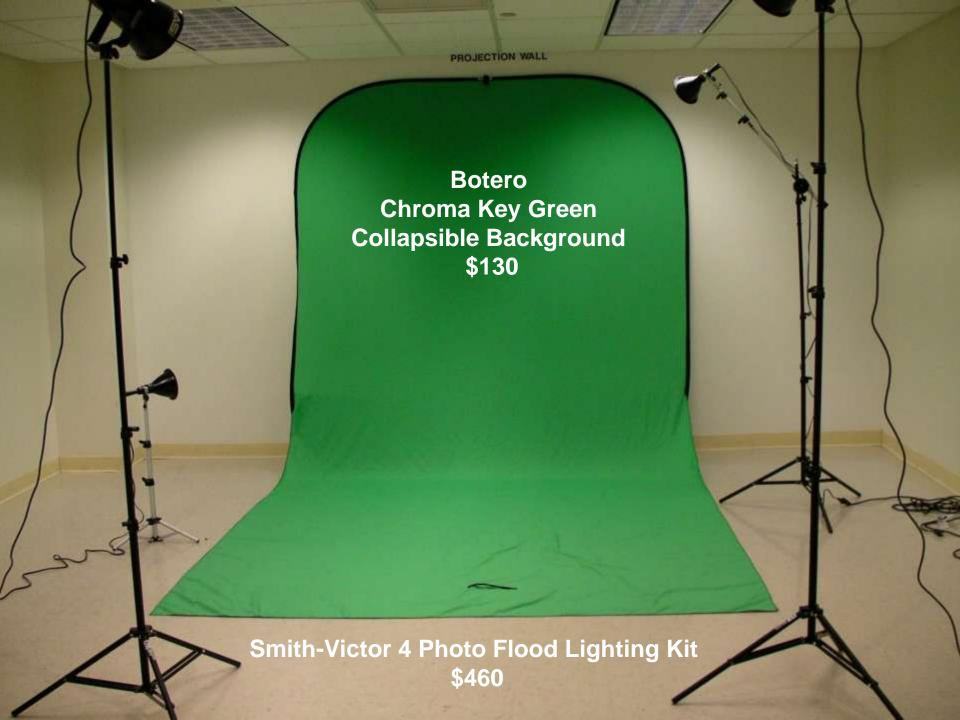


Process

Purchasing

Production

Integration



Room Rental – \$70.00





Cables - \$50 - \$80



Boris FX Chroma Key Software – \$300



SanDisk 16GB Video HD SDHC Memory Card (2) – \$67.50ea

Sanyo High Definition Camcorder – \$350

Records video in both 1080p (30fps) and 1080i (60fps) high definition straight to SD/SDHC memory cards.





Shure Lavalier Microphone System – \$299.00



Slik 700DX Pro Tripod – \$100

Sanyo High Definition Camcorder - \$349.95 Botero Chroma Key Green Background – \$129.95 Smith-Victor: 4 Photo Flood Lighting Kit – \$459.00 Shure Lavalier Microphone System - \$299.00 Premiere Pro CS4 – Educational Price \$190.00 **Boris FX Chroma Key Software – \$299.00** SanDisk 16GB Video HD SDHC Memory Card - \$67.50 Slik 700DX Pro Tripod Legs -\$99.95

TOTAL

Cables - \$50.00 - \$80.00

Room Rental – \$70.00

Laptop Computer – \$800.00

TOTAL: \$2844.35

TOTAL (without laptop or CS4): \$1854.35



Process



Purchasing



Integration

Step 1Develop Detailed Script

Step 2

Set Up Studio Focus on Lighting

Step 3

Test Camera Video and Audio Record video at 720p / 60fps

Step 4

Import Video into Adobe Premiere CS4
Apply Chroma Key Filter(s)

Step 5



Step 1 Develop Detailed Script

Step 2

Set Up Studio Focus on Lighting

Step 3

Test Camera Video and Audio Record video at 720p / 60fps

Step 4

Import Video into Adobe Premiere CS4
Apply Chroma Key Filter(s)

Step 5





Step 1

Develop Detailed Script

Step 2

Set Up Studio Focus on Lighting

Step 3

Test Camera Video and Audio Record video at 720p / 60fps

Step 4

Import Video into Adobe Premiere CS4
Apply Chroma Key Filter(s)

Step 5



Step 1

Develop Detailed Script



Set Up Studio Focus on Lighting

Step 3

Test Camera Video and Audio Record video at 720p / 60fps

Step 4

Import Video into Adobe Premiere CS4
Apply Chroma Key Filter(s)

Step 5



Step 1

Develop Detailed Script



Set Up Studio Focus on Lighting

Step 3

Test Camera Video and Audio Record video at 720p / 60fps

Step 4

Import Video into Adobe Premiere CS4
Apply Chroma Key Filter(s)

Step 5





Process




Purchasing




Production



Integration







Green Screen and Captivate CS4





CLOSE



















Welcome to HIST 1493

Dear Students,

Welcome to HIST 1493 (History of the United States Since 1877) at the University of Central Oklahoma. I look is course. The University of Central Oklahoma exists to help students learn by providing transformative education may become productive, creative, ethical and engaged citizens and leaders serving our global community.

In this course, we will examine the political, social, economic and cultural traditions in the United States for textbooks complement the lectures, offering students multiple voices and interpretations of U.S. history, major themes: diversity, class and systems of power, environment and globalization, in keeping with UCC multicultural narrative of American history as well as international comparisons and global meaning. *Buildin A History of the University of Central Oklahoma* provides us with the opportunity to learn the history of the make connections to state and national history from the 1890s to the present.

The bulk of our communication will take place on the course site. In addition, please feel free to contact me a 974-5491. Again, I look forward to working with you in this course as we learn about the history of our universitates.

Sincerely,

Patti Loughlin, Ph.D. Associate Professor of History

Video Transcript

to working with you in this aces to student so that they

sent. Our two
se emphasizes four
students a
ducating Generations:
htral Oklahoma and

uco.edu or (405) story of the United





Technology

Online Teaching

Course Design

My technology skills, such as connecting to the internet, using email, downloading files, searching the internet, and word processing basics (opening, closing, creating, saving, and editing files) are:





Advanced- I can perform all of these tasks plus others not listed.



Intermediate- I can perform most of these tasks comfortably.



Beginner- I do not have much experience with these tasks.

Internet applications and word processing programs play a major role in how an instructor designs and manages an online class and communicates with students.

Continue

Select the option that best describes you, then select Continue.

Transcript





Process




Purchasing



Production



Integration



Development Resources

Source Files

Job Aids and Workflows

Articles and Tutorials

 Community Wiki http://cpdeconnect.pbworks.com

Green Screen on a Shoe String

Bucky Dodd and John Gillmore
University of Central Oklahoma